

Intwine Connect Gateway ICG-150 Series



Product Features

- LTE Internet Connectivity
- Wi-Fi 802.11bgn 2.4GHz
- Dual SIM
- Dual ethernet ports
- VPN end-to-end encryption
- Configurable monitoring & notifications





The Intwine Connect Gateway 150 (ICG-150) is a streamlined, affordable choice for most business & environments.

The ICG-150 delivers reliable cellular LTE internet connectivity, as either primary or reliable backup.

Popular uses include point-of-sale system failover, branch location primary or backup connectivity, small office primary internet, as well as remote work or remote student learning.

The integrated 802.11bgn solution allows this compact gateway to serve as a WiFi access point (AP) or as a client to an existing Wi-Fi infrastructure, and the 4G LTE WAN can be configured as the primary WAN or as a backup internet connection. The connectivity device drops into your existing network for scalable connectivity, and allows for remote administration at the click of button.

Hardware

The ICG-150 is designed for plug and play simplicity and standard over-current protection. for connecting your business devices to the Internet and/or an intranet, and many applications across multiple industries. Equipped with LTE failover, dual SIM, and an IP30 protection rating, this device is especially suited for critical business infrastructure.

- Standard configuration includes:
- 580MHz Processor / 128MB DDR2 RAM
- Dual-SIM for multi-carrier fallback / Dual ethernet ports
- Embedded 4G LTE Cat.4 cellular radio
- Integrated MIMO 802.11bgn 2.4GHz
- Locally hosted, configurable LAN and WAN interfaces
- A locally hosted configuration page for customization of LAN and WAN interfaces. Supports all North American cellular carriers, with capability available for Europe, the Middle East, Africa, Asia-Pacific, and India

Software

The ICG 150 supports VPN security and content filtering. Standard software includes a complete networking bundle, including Quality of Service, configurable firewall, and end-to- end encryption with OpenVPN protocols, and CA digital certificates. Configurations available for notifications, logging, and monitoring.

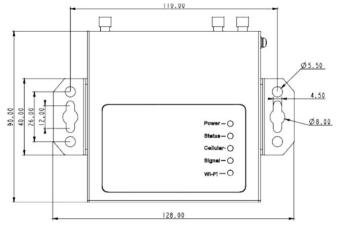
Connectivity

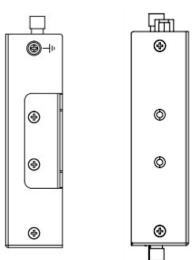
Reduce operational costs while benefiting from increased centralized security, monitoring, and logging. Stay on top of your network with realtime custom notifications.

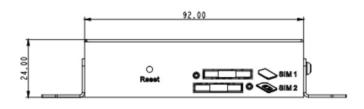


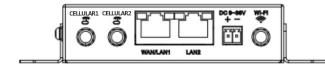
Intwine Connect Gateway ICG-150 Series

Dimensional Drawings









Specifications

Specifications	
Platform	
Processor	580MHz
Flash Memory	32MB SPI
DRAM Memory	128MB DDR2
Interfaces	
Ethernet	10/100 Mbps (2 ports)
Nano SIM	4FF (2 Slots)
Cellular	Cat4 or CatM1/NBIoT
Wi-Fi	IEEE 802.1 1b/g/n 150Mbps
Power	
Source	DC9-36V 2 PIN industrial terminal block
Consumption	< 0.2 Watts – Typical, < 0.25 Watts - Peak
Mechanical Mechanical	
Dimensions	90 x 90 x 25mm
Enclosure	Metal, IP30, fanless
Temperature & Humidity	-20 to +70°C Operating -40 to +85°C Storage 5-95% humidity (non-condensing)
Physical	
Shockproof	IEC60068-2-27
Vibration Resistance	IEC60068-2-6
Free Fall	IEC60068-2-32
EMC	
Power Frequency Magnetic Field Resistance	EN61000-4-8, horizontal vertical 400A/m (>level 2)
Radiation Electric Field	EN61000-4-3, level 2
Pulsed Electric Field	EN61000-4-4,level 2
Conducted Disturbance Immunity	EN61000-4-6, level 2
Shock Wave Resistance	EN61000-4-12, level 2
Static	EN61000-4-2, level2
Surge	EN61000-4-5,level 2
	Certifications
	CE, FCC, PTCRB, IC, Verizon, AT&T